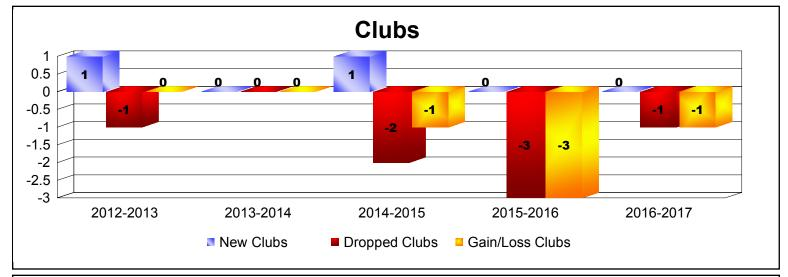
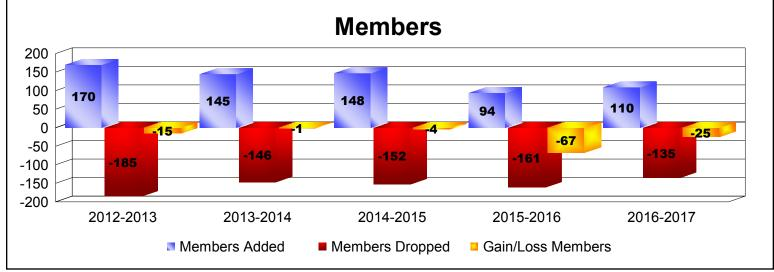
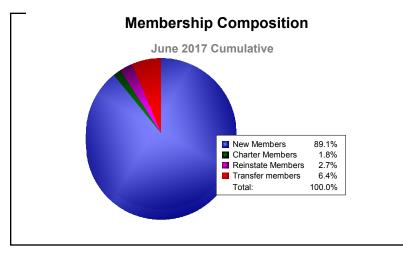
District 9 EC

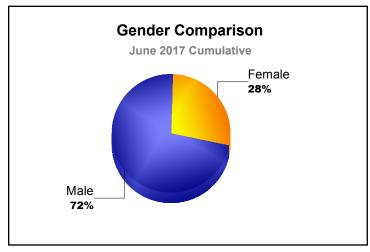
As of June 2017 Cumulative

Year	New Clubs	Dropped Clubs	Gain/ Loss Clubs	New Members	Charter Members	Reinstate Members	Transfer Members	Total Member Added	Total Members Dropped	Gain/ Loss Members
2012-2013	1	-1	0	130	22	5	13	170	-185	-15
2013-2014	0	0	0	139	0	2	4	145	-146	-1
2014-2015	1	-2	-1	106	30	2	10	148	-152	-4
2015-2016	0	-3	-3	84	1	5	4	94	-161	-67
2016-2017	0	-1	-1	98	2	3	7	110	-135	-25
Average	0	-1	-1	111	11	3	8	133	-156	-22









MBR0065 Page 1 of 1 7/21/2017 12:50:57PM